

#### **Overview**

Low-profile ceiling speakers designed for superior music reproduction



#### **Features**

- Series offers different woofer sizes in either black or white.
- Engineered for optimum BGM reproduction.
- Wide coverage allows a single speaker to cover a wide area.
- Designed with optimized bass-reflex tuning to offer a firm, tight low-end.
- Low-profile design facilitates installation in limited ceiling spaces: A back can with only 76mm (3.0") depth.
- Equipped with internal transformers that allow both high and low impedance drive, which can be selected by simply switching the tap on the baffle.
- A flexible carrying band makes the speakers very portable and allows carrying multiple speakers at once.
- Overload protection circuit provided to protect speaker components.
- Comes with paintable speaker grilles for flexible design ideas.



# **Specifications**

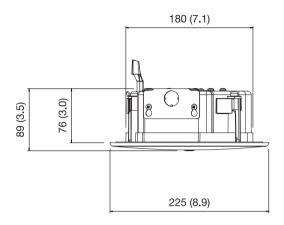
### **General Specifications**

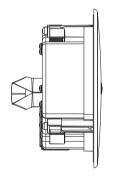
Speaker Type		Full range, Bass reflex
Frequency Range (-10dB)		67 Hz - 20 kHz (Half-space 2π)
Nominal Coverage		160°conical (Half-space 2π)
Components	LF-HF	2.5" Full range unit
Power Rating	NOISE	15 W
	PGM	30 W
	PEAK	60 W
Nominal Impedance		8Ω
Transformer Taps	100V	15 W, 7.5 W, 3.8 W, 1.9 W
	70V	15 W, 7.5 W, 3.8 W, 1.9 W, 1 W
SPL	Sensitivity (1W; 1m on axis)	86 dB SPL (Half-space 2π)
	Peak (Calculated)	104 dB SPL (Calculated, 1m)
I/O Connectors		Euroblock (4 pin) × 1 (input: +/-, loop-thru: +/-)
Protection Circuit	Load Protection	Full-range power limiting to protect network and transducers
Finish		VXC2FB: Black (approx. Munsell N3), VXC2FW: White (approx. Munsell N9.3)
Dimensions	Diameter	225 mm (8-7/8")
	D	89 mm (3-1/2")
Net Eeight		1.7 kg (3.7 lbs)
Cutout Size		Ø186 mm (Ø7-5/16")
Required Ceiling Board Thickness		5 mm – 37 mm
Accessories		Cutout Template
Packaging		Single package
Certificate		UL1480, UL2043, NFPA70, CE, EAC, RoHS
EN54-24 Compliance		
Others		Conduit tube: Ø15.4 mm - Ø21.3 mm
Options		PK-C4B / PK-C4W: Pendant-mount kit, AB-C2: C-ring + Tile Rail kit

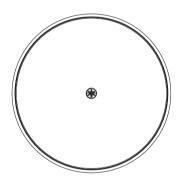


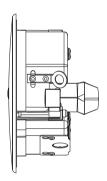
## Dimensions 1/2

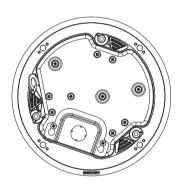
Unit: mm (inch)

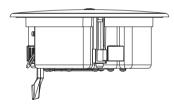












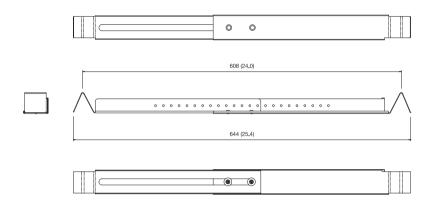


### Dimensions 2/2

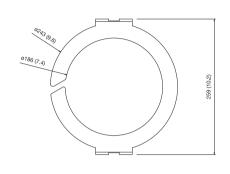
# Option : AB-C2

48 (1.9) 41 (1.7)

#### Tile Rail

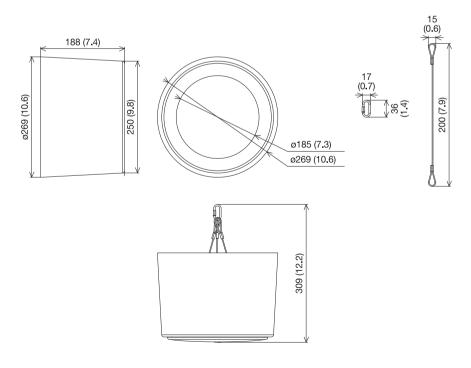


### C-ring





# Option: PK-C4B/PK-C4W



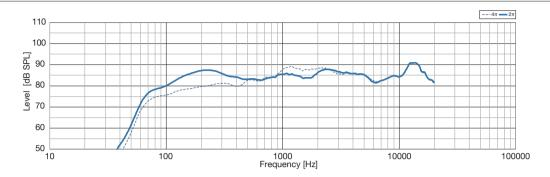


### **Architectural and Engineering Specifications**

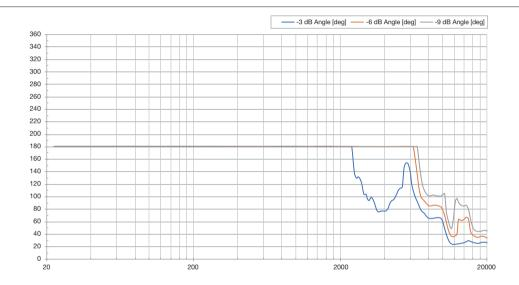
The loudspeaker shall be of in-ceiling design, a full-range bass-reflex type and shall have a back can. The loudspeaker shall consist of a 2.5" (6.35cm) cone driver. The loudspeaker shall be equipped with internal transformers that allow both high-impedance and low-impedance drive. The flexible carrying band shall be provided for improved portability. The power rating shall be set by switching a transformer tap on the baffle as follows: 15W/7.5W/3.8W/1.9W in 100V line; 15W/7.5W/3.8W/1.9W/1W in 70V line; and 30W into 8 ohms. The loudspeaker shall be capable of meeting the following performance criteria: The measured sensitivity shall be 86dB SPL (at 1W, 1m, in half-space); The maximum SPL shall be 104dB SPL (at 1m); The frequency range shall be 67Hz-20kHz (10dB below rated sensitivity, in half-space); The nominal coverage angle shall be 160° polar conical. The loudspeaker shall be provided for an overload protection circuit to protect network and transducers. The 4-pin Euroblock connector shall be provided for an input and a loop-thru. The grille shall have the following color variation: black-painted (VXC2FB) or white-painted (VXC2FW). Overall front face diameter of the loudspeaker shall not exceed 225mm (8.85"), overall depth from the bottom of the ceiling shall not exceed 89mm (3.5"), a back can depth shall not exceed 76mm (3.0"), and shall weigh no more than 1.7kg (3.7lbs). The loudspeaker shall have optional accessories as follows: The O-ring and the tile rails shall be prepared for safe and smoother installation, and the pendant-mount kit shall be prepared for supporting hanging installation. The loudspeaker shall be the Yamaha VXC2FB or VXC2FW.



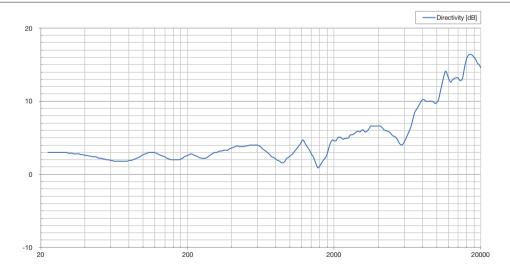
## **Sensitivity**



### **Beamwidth**

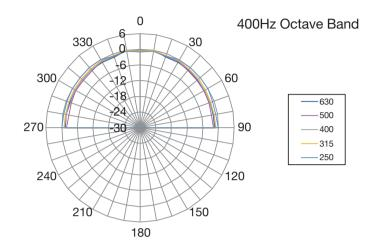


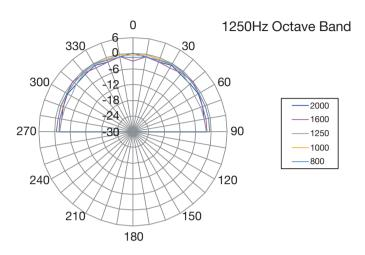
# **Directivity Index**

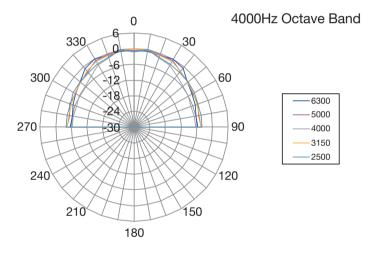


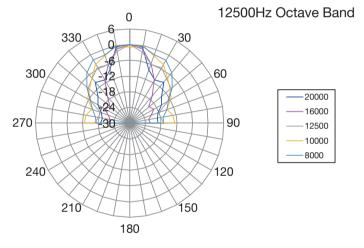


#### **Polar Plots**









<sup>\*</sup>All information subject to change without notice.

<sup>\*</sup>All trademarks and registered trademarks are property of their respective owners. Created in December, 2022